

Howell Foster Pharm.D. DABAT

Managing Director, Arkansas Poison and Drug Information Center

Associate Professor, UAMS COP, Pharmacy Practice






Objectives


- Describe the history and role of the Arkansas Poison and Drug Information Center
- Discuss how the APDIC services can provide high value care for Arkansans



What Do We Do?

- Resource for both lay Arkansans and Healthcare Facilities
- Open 24/7/365
- 21,568 human exposure cases & 5840 informational cases (2023)
 - 59 exposure cases per day
 - Average 80 follow-ups per day
 - 16 informational cases per day
- We reach every county in Arkansas monthly based on exposure cases.
- Staffed by healthcare professionals


































History: 51-years of Operation








- Started with a joint grant (ADH and UAMS) COP) in 1973
- From 1974-1993 wholly supported by the UAMS COP (Health professionals only)
- 1991 Act 796 created APDIC formally & placed it within the UAMS COP. Act 797 appropriated but left unfunded.
- 1993 ACT 797 funded the APDIC
- 1993 Advertised to the public
- 1999 (May) In-house 24/7
- 1999 (September) first federal HRSA grant
- 2005 Regionally accredited by the AAPCC
 - Reaccredited 2010, 2015 & 2022

How Has This Mission Evolved?





How Has This Mission Evolved?

Last 15 years (2009-2023):

- 22.9% increase in adult cases
- 72.4% increase in healthcare-facility based cases
- 91.8% increase in cases relating to suicide attempts
 - +200% in children, +800% in children< 12
 - 3560 total suicidal cases (2023) and required 11,827 follow-ups





Cost Savings/Avoidance



•Two well done published studies show 7 to 13 dollars of cost avoidance for every dollar spent on a US poison center.

Cost Saving/Avoidance continued

- UAMS cost of uncomplicated ED visit ~\$2,300
- •21,500/yr of those 15,000 cases originate at home
- APDIC referral rate is about 15% or to put it another way, the APDIC assumes at home responsibility for 12,750 individuals.
- 75% of the 12,750 individuals would go to the ED if no poison center existed.
- •\$2,300(0.75x12,750)=\$22 million dollars, APDIC budget ~\$2.1 million.
- Poison Centers save a lot of money!

Local, Statewide, and National Stakeholders

Nationwide

- Food and Drug Administration (FDA)
- Centers for Disease Control and Prevention (CDC)
- Agency for Toxic Substances and Disease Registry (ATSDR)
- America's Poison Centers (formerly American Association of Poison Control Centers)
- Toxicology Investigators Consortium (ToxIC)









AGENCY FOR TOXIC SUBSTANCES
AND DISEASE REGISTRY

Local, Statewide, and National Stakeholders

Statewide

- Arkansas Department of Health
- Arkansas Office of the Attorney General
- Arkansas State Crime Lab
- Arkansas Trauma Communications Center









NPDS Real-time Toxicosurveillance



- Poison Centers nationally provide real-time surveillance on exposures
 - Deidentified cases uploaded within 8 minutes of logging to the National Poison Data System (NPDS)
 - Algorithms run in the background searching for clusters or trends.

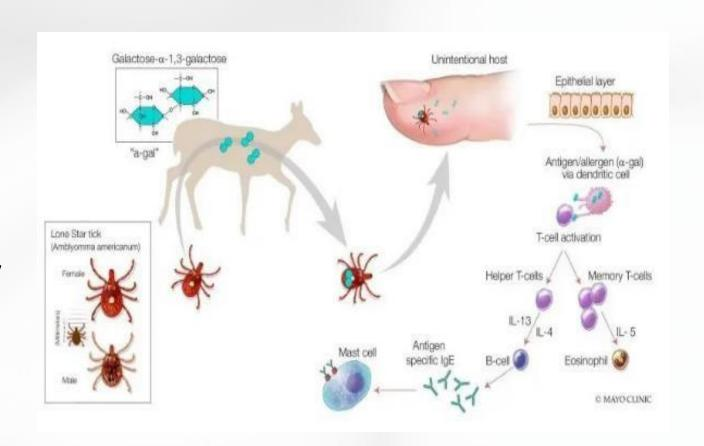
Educational Mission

- Statewide public outreach (Charles Stutts)
 - 80,000-100,000k pieces of materials annually
 - Schools
 - Health Fairs
 - New mothers
 - Pediatrician offices
 - TV and radio appearances
- Professional Education
 - Students at UAMS
 - Residents both pharmacy and medicine



Research Mission

- Adverse reactions to antivenin
 - Alpha-Gal is potentially playing a major
 - –Collaboration with other states
 - -National trends
- Case reports



Funding History

Past Funding

- 1973 grant
- 1973-summer 1993 UAMS COP
- Summer 1993-2011 100% State appropriation as non-line item
 - 1999 HRSA grant (annual grant program)
 - Contract work
- 2009 \$400k state appropriated but unfunded
- 2011 CHIP funding via DHS

2024 Funding

- -\$1,088,000 State
- -\$700,000 CHIP (varies based on pediatric exposures)
- -\$217,000 HRSA grant
- Contracts ~\$15,000





